

Ŧ

PROPINSIGHT

A Detailed Property Analysis Report







Report Created On - 7 Oct, 2015

Ŧ



Price Insight

This section aims to show the detailed price of a project and split it into its various components including hidden ones. Various price trends are also shown in this section.



Project Insight

This section compares your project with similar projects in the locality on construction parameters like livability rating, safety rating, launch date, etc.



Builder Insight

This section delves into the details about the builder and tries to give the user a perspective about the history of the builder as well as his current endeavours.

Locality Info

This section aims to showcase various amenities viz. pre-schools, schools, parks, restaurants, hospitals and shopping complexes near a project.

What is *PROPINSIGHT?*



₹92.3 Lacs onwards





Possession Starts



8.3/ 10



Pricing Comparison

Comparison of detailed prices with various other similar projects



Pricing Trends

Price appreciation and trends for the project as well as the locality



Price versus Time to completion

An understanding of how the current project's prices are performing vis-a-vis other projects in the same locality



Demand Comparison

An understanding of how the strong/weak is the demand of current project and the current locality vis-a-vis others

What is *PRICE INSIGHT?*





Property Type	2BHK+2T	3BHK+3T
Area (sq.ft.)	1304, 1434	1612, 1738, 1800, 1817, 1947

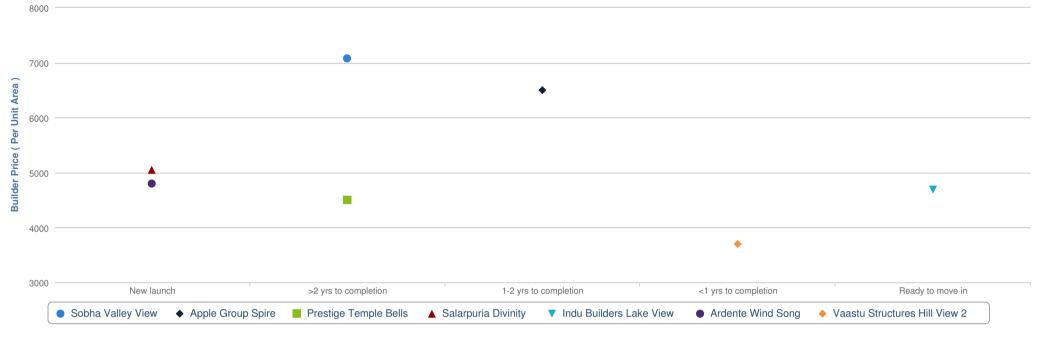


	Sobha Valley View Banashankari, Bangalore	Sobha Clovelly Uttarahalli, Bangalore	Fride Enchanta Banashankari, Bangalore
Primary Purchase Price	7,078/sq.ft.	7,730/sq.ft.	N.A.
Advance Maintenance Charges (Month)	Rs. 1 (One time)	N.A.	N.A.
Car Parking Charges	N.A.	N.A.	N.A.
Power Backup Charges	N.A.	N.A.	N.A.
Club House Charges	N.A.	N.A.	N.A.



Price Versus Time-To-Completion

Current status of projects in 5 km vicinity of Sobha Valley View



Sobha Valley View's current price is Rs. 7078/sq. ft. and it is in Under Construction stage.

In comparison to locality, Sobha Valley View is overpriced by Rs. null/sq. ft.

Highest price in the locality is for Sobha Valley View at 7078/sq. ft. and it is in Under Construction stage.

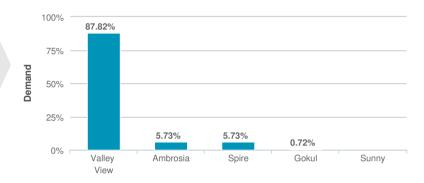
Lowest price in the locality at Vaastu Structures Hill View 2 at 3700/sq. ft. and it is in Under Construction stage.



Analysis

- Valley View has 87.82 % demand amongst all projects in Bangalore.
- The highest demand 87.82% in Bangalore is for Valley View.
- The lowest demand 0.00% in Bangalore is for Sunny

Demand of projects in 5 km vicinity of Sobha Valley View



Demand in popular localities of Bangalore



Analysis

- Banashankari has 0.46 % demand amongst all projects in Bangalore.
- The highest demand 12.20% in Bangalore is for KR Puram.
- The lowest demand 0.46% in Bangalore is for Banashankari



PROJECT INSIGHT

Favorite project vis-a-vis similar others





Basic Details Comparison

A comparison of various basic details of the project like livability rating, project land area, loading percentage, delay etc. with other similar projects



Amenities Comparison

A comparison of various amenities of the project like Swimming Pool, Gymnasium, Intercom, 24X7 Security etc with other similar projects

	Sobha Valley View Banashankari, Bangalore	Sobha Clovelly Uttarahalli, Bangalore	Fride EnchantaBanashankari, Bangalore
Livability Rating*	8.3/10	8.4/10	7.8/10
Safety Rating*	N.A.	N.A.	N.A.
Builder	Sobha	Sobha	Pride
Locality	Banashankari, Bangalore	Uttarahalli, Bangalore	Banashankari, Bangalore
Number of Towers	4	2	8
Project Land Area	4.66 Acres	3.25 Acres	4 Acres

*Livability rating is calculated on the basis of Proptiger's proprietary rating algorithms, Know more *Safety rating is provided on the basis of safety pin data



	Sobha Valley View Banashankari, Bangalore	Sobha Clovelly Uttarahalli, Bangalore	Fride EnchantaBanashankari, Bangalore
Part of Township	No	No	Νο
Average Flats Per Floor	6	N.A.	4
Loading Percentage	N.A.	N.A.	N.A.
Launch Date	Oct [`] 14	Jul `15	Nov `14
Possession Date	Dec `17	Jan `19	Oct `17
Delay	On time	On time	On time



	Sobha Valley View Banashankari, Bangalore	Sobha Clovelly Uttarahalli, Bangalore	Pride Enchanta Banashankari, Bangalore
Sports Facility			
Landscaped Gardens	<u><u></u></u>	<u>*</u>	<u>*</u>
Intercom			
Jogging Track			
Indoor Games	2	2	2

Common Amenities	Gymnasium Swimming Pool Children's play area Club House Multipurpose Room Rain Water Harvesting			
Common Amenities	24 X 7 Security Power Backup			
Amenities not available in any project	Cafeteria Golf Course			



BUILDER INSIGHT

Credentials of the builder



Builder Profile

A detailed overview of builder including his past track record, number of years of operation, number of projects delivered etc.



Delivered Projects

Info about top projects that have been delivered by builder in the past, their date of delivery etc.



Under-Construction Projects

Info about top under-construction projects of the builder along with their price appreciation trends Founded in the year 1995, Sobha Limited is one of the largest real estate development company in India. It is a Rs. 22 billion company headquartered in Bangalore , having projects spread across 13 states and 24 cities.

Sobha Limited is primarily focused on development of residential and contractual projects. The residential projects include villas, row houses, plotted development, presidential apartments, luxury and super luxury apartments equipped with all amenities such as shopping complex, clubhouse and swimming pool.

Presently, over 45 residential projects are under construction aggregating to 27.32 million sq. ft. of space under development, 18.90 million sq. ft. of saleable space and 34 ongoing contractual projects adding up to 9.50 million square feet of area.

Sobha has constructed wide array of structures for prestigious corporate clients namely Dell, Institute of Public Enterprises (IPE), Taj Group, Hotel Leela Ventures, Infosys, Bosch, HP, Biocon and Timken. Corporate focused projects include software development blocks, corporate offices, research centres, multiplex theatres, restaurants, convention centers, club houses, hostel facilities, food courts and guest houses.

Top Projects till Date:

- Garden in Bangalore , Mysore Road, Mysore comprising 83 plots with area ranging from 2,325 sq. ft. to 4,651 sq.ft.
- Petunia in Nagawara, Bangalore comprising 156 units of 3 and 4 BHK apartments with sizes ranging from 2,311 sq. ft. to 4,510 sq.ft.
- Carnation in Bellandur, Bangalore comprising 216 units of 3 BHK apartments with sizes ranging from 1,564 sq. ft. to 1,635 sq.ft.

Few of its key under construction residential projects are:

- Serene in Poonamallee, Chennai comprising 176 units of 1, 2 and 3 BHK apartments with sizes ranging from 595 sq. ft. to 1,739 sq.ft.
- Ivory in Kondhwa, Pune comprising 140 units of 3 BHK apartments with sizes ranging from 1,455 sq. ft. to 1,896 sq.ft.
- Orion in Kondhwa, Pune comprising 112 units of 2 BHK apartments with sizes ranging from 1,100 sq. ft. to 1,285 sq.ft.



Experience	20 Years
Project Delivered	107
Ongoing Projects	35



Sobha Limited has also received ISO 14001:2004 and OHSAS 18001:2007 certifications for environmental, health and safety management systems. The company is also honoured with several prestigious awards including 'India's Top 10 Builders Award' by Construction World, 'Builder of the Year' and 'Most Reliable Builder Award' by CNBC, 'Employer of the Year Award' by Realty Plus and 'Top Indian Real Estate Company' by Dun & Bradstreet.

Top Projects Delivered By Sobha



Ulsoor, Bangalore

Project was delivered on Jun, 2008




Project was delivered on Feb, 2005



Sobha Tulip JP Nagar Phase 6, Bangalore

Project was delivered on Jan, 2012







Ganapathy, Coimbatore

Project is expected to be delivered on Mar, 2017 Has seen a price appreciation of **6.7** % over last **21 month(s)**



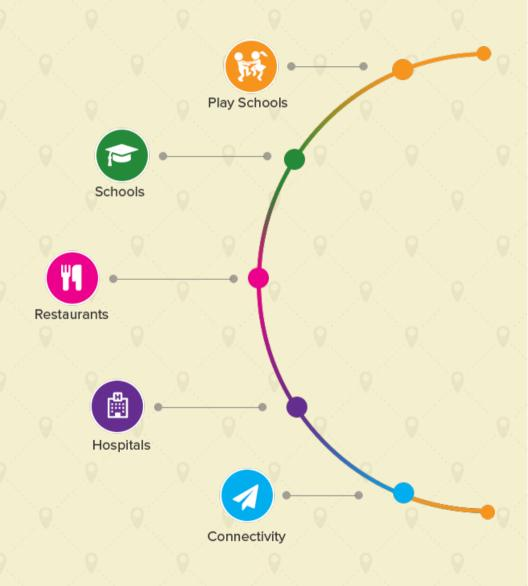
Bellandur, Bangalore

Project is expected to be delivered on Dec, 2015

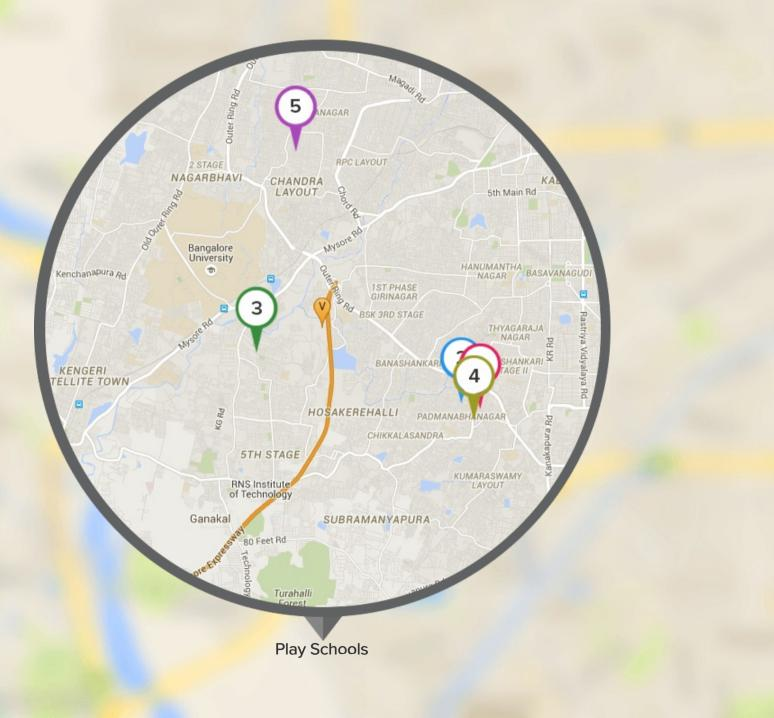


LOCALITY INSIGHT

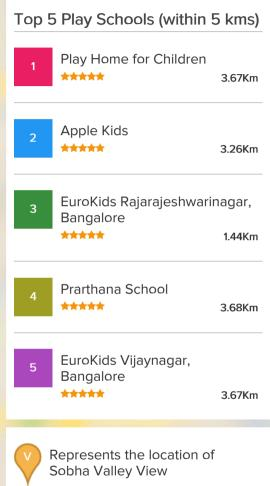
Everything you want to know about the locality



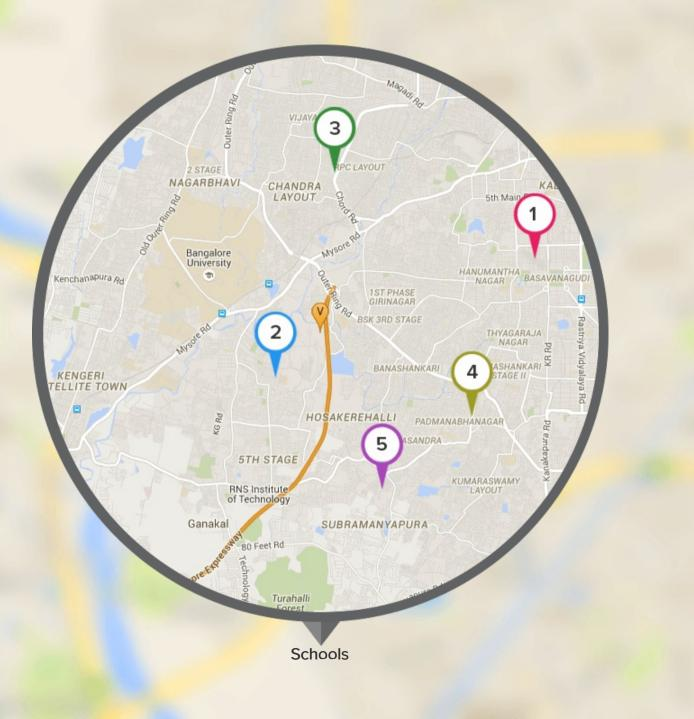
Play Schools Near Sobha Valley View, Bangalore



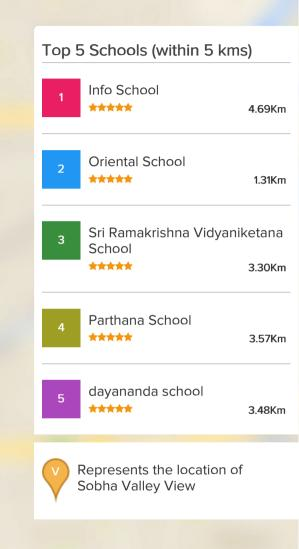
PROPTICE



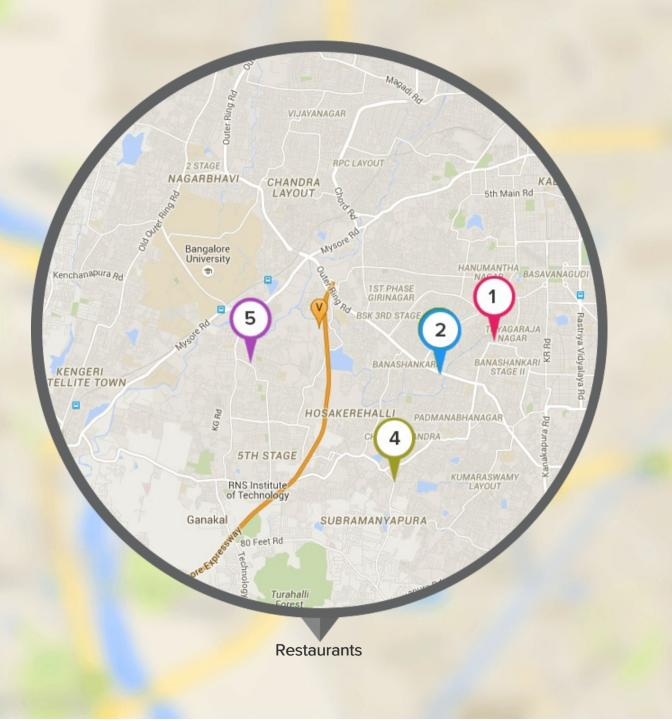
Schools Near Sobha Valley View, Bangalore



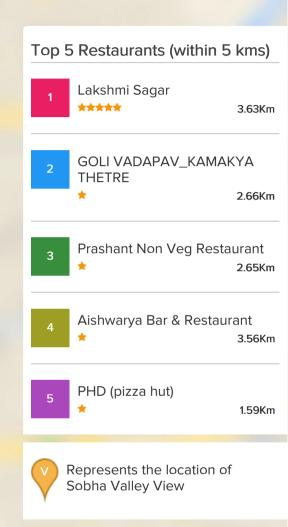
PROPTICE



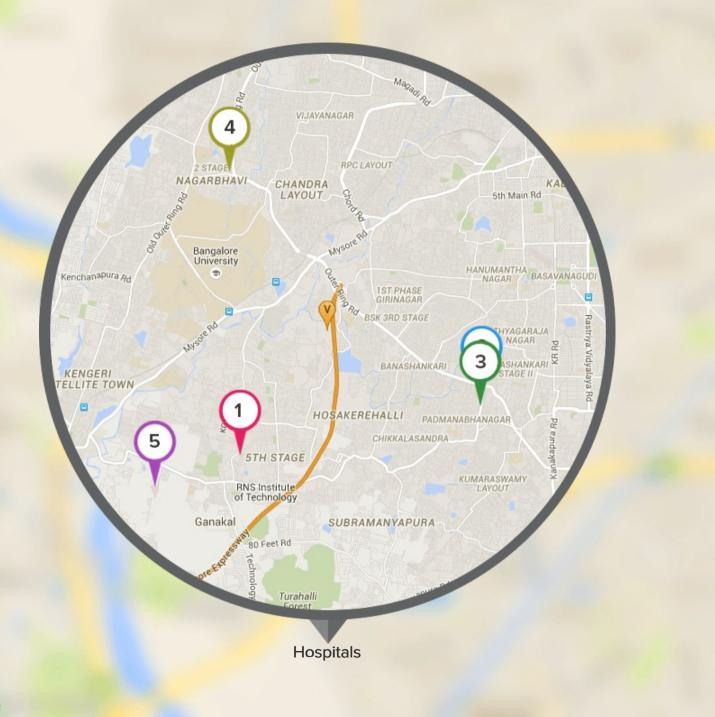
Restaurants Near Sobha Valley View, Bangalore

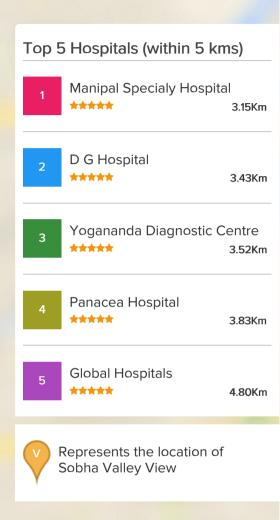


PROPTICE



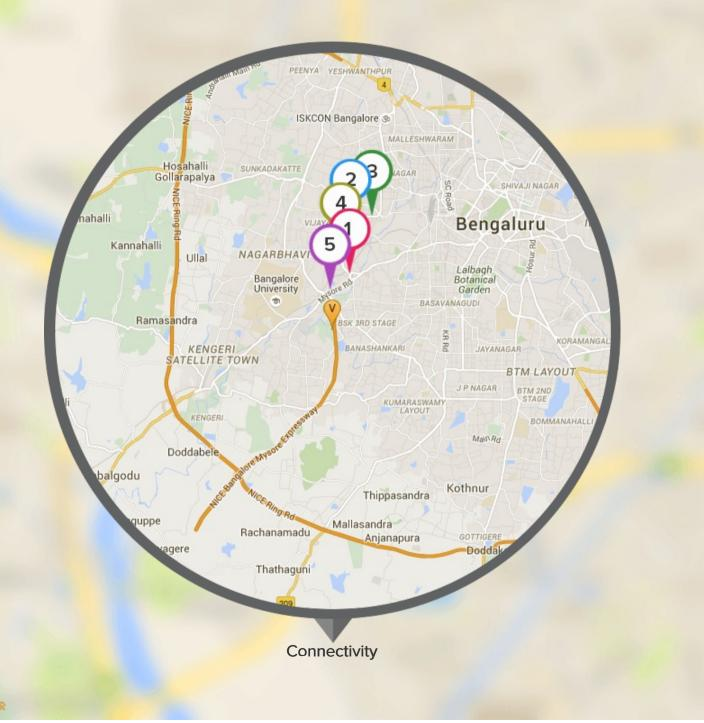
Hospitals Near Sobha Valley View, Bangalore







Connectivity Near Sobha Valley View, Bangalore



PROPTICE

Top 5 Connectivity (within 5 kms) Deepanjali Nagar Metro Station ***** 2.37Km Vijaynagar Metro Station 2 **** 4.39Km Hosahalli Metro Station 3 ***** 4.98Km Attiguppe Metro Station **** 3.35Km Mysore Road 5 ***** 1.63Km Represents the location of Sobha Valley View





End to End Services



For any assistance on this property Call us at +919278892788 or email us info@proptiger.com





FOLLOW US ON



